







Product Overview

OnePoint Insights,

a Microsoft PowerBI based analytical dashboard that processes massive data to give meaningful insights on your business performance

REAL TIME

Management Information System and Exception reports

AUTOMATE

your financial reporting process

INTEGRATE

multiple data sources to generate meaningful reports

Why OnePoint Insights?

Sync multiple sources of data

What-if Scenario Analysis

Automated Budgeting and Forecasting

Industry Specific Parameters

Automated MIS Process

Customizable to your needs

Real time and Up to date information

Access from anywhere

Automated monitoring of Budget





Key Functionalities



MIS Reports



Budgetary Control



Ind AS Products



Exception Reports



What-if Scenarios



Industry Benchmarking

Connect Anything

- Excel Workbook
- Text/CSV
- MX XML
- JSON
- Folder
- PDF
- Parquet
- SharePoint folder
- SQL Server database
- Access database
- SQL Server Analysis Services database
- Oracle database
- IBM Db2 database
- IBM Informix database (Beta)
- IBM Netezza
- MySQL database

- PostgreSQL database
- Sybase database
- Teradata database
- SAP HANA database
- SAP Business Warehouse Application Server
- SAP Business Warehouse Message Server
- Amazon Redshift
- Impala
- Google BigQuery
- Vertica
- Snowflake
- Essbase
- Azure SQL database
- Azure Synapse Analytics (SQL DW)
- 👺 Azure Analysis Services database
- Azure Database for PostgreSQL

- Common Data Service (Legacy)
- Azure DevOps (Boards only)
- Azure DevOps Server (Boards only)
- Salesforce Objects
- Salesforce Reports
- Google Analytics
- Adobe Analytics
- appFigures (Beta)
- Data.World Get Dataset (Beta)
- GitHub (Beta)
- in LinkedIn Sales Navigator (Beta)
- Marketo (Beta)
- Mixpanel (Beta)
- Planview Enterprise One PRM (Beta)
- QuickBooks Online (Beta)
- ✓ Smartsheet



Working Overview

Input

Automatically syncs with your ERP and other data storage systems of your entity to extract the information relevant to give you the required output

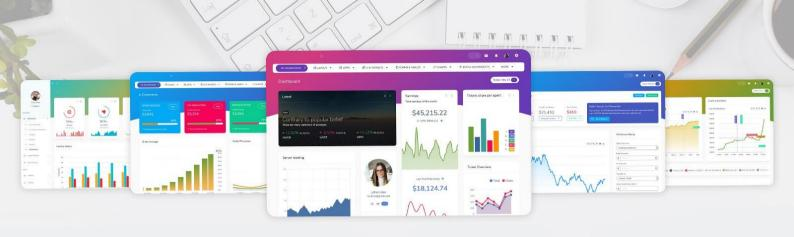
Processing

Follows the procedures and operations built into the product to process the data extracted from various data sources, on a real time basis

Output


Provides live MIS reports and exception reports, specific to each function and managerial levels of the organisation





One Point





The OnePoint Approach

Our 3-phased delivery approach for working with you

DiscussionWe listen

- Initial discussion between OnePoint and the Client
- Agreeing to expected results
- Agreement of Timelines

ExecutionWe do

- Execution by the team of OnePoint
- Testing of product for accuracy and compatibility
- User acceptance sign off


Continuous Support

We support

- Updating of product for change in methods and procedures
- Developing additional data points based on evolving needs



Other Services











Accounting & Financial Reporting

We help to accurately maintain & close your books, prepare & finalize Financial Statements in compliance with applicable reporting framework

Tax & Corporate Compliance

Our experts prepare & file your tax returns and help you comply with GST, Payroll Tax and other business laws

Virtual CFO

We advise on significant Decision Making, conduct regular Performance Reviews, manage Working Capital and liaise with Banks & Financial institutions

MIS Dashboard

We prepare MIS Dashboards which includes insights and analytics relevant to decision making

Start-Up Tax Benefit Support

Our tax experts help you assess tax benefits available for Start-ups





